



CASCATA LONG CHANDELIER 66.7"L x 2.2"d x 25.2"h as show; made to order in any dimensions. bronze, antique bronze, satin brass, or polished nickel canopy with wavy kiln glass item no. li471

CASCATA LONG CEILING MOUNTING PLATE

FINISH

antique bronze with wavy kiln glass bronze with wavy kiln glass satin brass with wavy kiln glass polished nickel with wavy kiln glass

DIMENSIONS (body of fixture)

1695 x 55 x 640 mm (l x w x h) 66.7 x 2.2 x 25.2 in (l x w x h)

WEIGHT

35kg (77.2lbs) please ensure ceiling structure is strong enough to support the weight of the light

OVERALL DROP

minimum 750 mm (29.5 in) maximum on request 5650 mm (222.4 in) supplied with 2 x 1000mm (.07 x 39.3 in) drop rod (12.7 mm/0.5 in dia) as standard (adjustable on site)

ILLUMINATION

220-240v - integrated LED - 25w - 2700k 110-130v - integrated LED - 25w - 2700k LED driver to be installed in the ceiling cavity drivers must be installed up to 20 meters from the body of the light

DIMMING

trailing dimmable / phase cut (rotary dimmer) - standard DALI option available (220-240v only) 0/1-10v (220-240v) on request

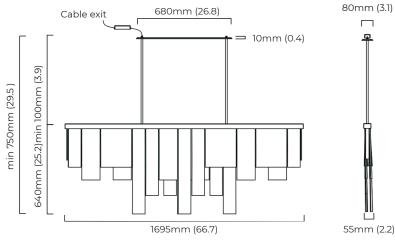
CEILING ROSE / PLATE

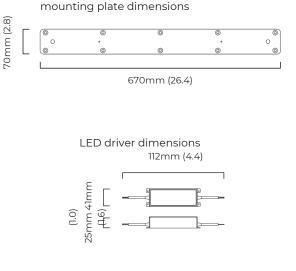
680 x 80 x 10mm (I x w x h) 26.8 x 3.1 x .4 in (l x w x h)

CERTIFICATION

VIEW ON WEBSITE









CASCATA LONG CEILING ROSE

FINISH

antique bronze with wavy kiln glass bronze with wavy kiln glass satin brass with wavy kiln glass polished nickel with wavy kiln glass

DIMENSIONS (body of fixture)

1695 x 55 x 640 mm (l x w x h) 66.7 x 2.2 x 25.2 in (l x w x h)

WEIGHT

35kg (77.2lbs) please ensure ceiling structure is strong enough to support the weight of the light

OVERALL DROP

minimum 750 mm (29.5 in) maximum on request 5650 mm supplied with 2 x 1000mm drop rod (12.7 mm dia) as standard (ad- justable on site)

ILLUMINATION

220-240v - integrated LED - 25w - 2700k 110-130v - integrated LED - 25w - 2700k LED driver to be installed in the ceiling rose

DIMMING

trailing dimmable / phase cut (rotary dimmer) - standard DALI option available (220-240v only) 0/1-10v (220-240v) - on request

CEILING ROSE / PLATE

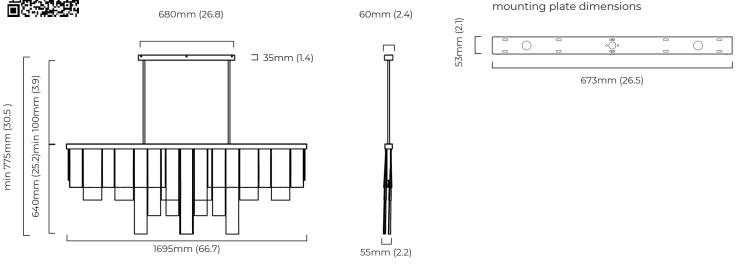
680 x 60 x 35mm (l x w x h) 26.8 x 2.4 x 1.4in (l x w x h)

CERTIFICATION



VIEW ON WEBSITE







*Diagrams are not to scale.

CASCATA LONG CEILING MOUNTING PLATE - DALI A

FINISH

antique bronze with wavy kiln glass bronze with wavy kiln glass satin brass with wavy kiln glass polished nickel with wavy kiln glass

DIMENSIONS (body of fixture)

1695 x 55 x 640 mm (l x w x h) 66.7 x 2.2 x 25.2 in (l x w x h)

WEIGHT

35kg (77.2lbs) please ensure ceiling structure is strong enough to support the weight of the light

OVERALL DROP

minimum 750 mm (29.5 in) maximum on request 5650 mm (222.4 in) supplied with 2 x 1000mm drop rod (12.7 mm/0.5 in dia) as standard (adjustable on site)

ILLUMINATION

220-240v - integrated LED - 25w - 2700k 110-130v - integrated LED - 25w - 2700k DALI LED driver to be installed in the ceiling cavity drivers must be installed up to 20 meters from the body of the light

DIMMING

DALI compatible

CEILING ROSE / PLATE

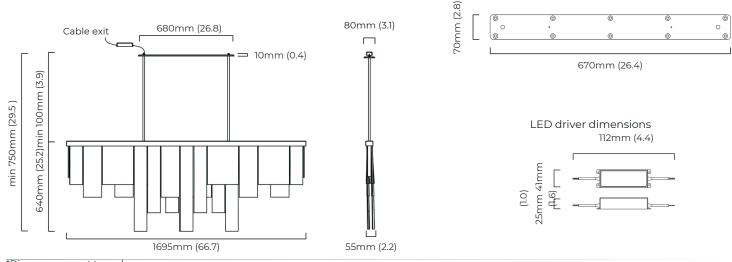
680 x 80 x 10mm (l x w x h) 26.8 x 3.1 x .4in (l x w x h)

CERTIFICATION



VIEW ON WEBSITE





*Diagrams are not to scale.



mounting plate dimensions

FINISH

antique bronze with wavy kiln glass bronze with wavy kiln glass satin brass with wavy kiln glass polished nickel with wavy kiln glass

DIMENSIONS (body of fixture)

1695 x 55 x 640 mm (l x w x h) 66.7 x 2.2 x 25.2 (l x w x h)

WEIGHT

35kg (77.2lbs) please ensure ceiling structure is strong enough to support the weight of the light

OVERALL DROP

minimum 750 mm (29.5 in) maximum on request 5650 mm (222.8 in) supplied with 2 x 1000mm drop rod (12.7mm.0.5 in dia) as standard (adjustable on site)

ILLUMINATION

220-240v - integrated LED - 25w - 2700k 110-130v - integrated LED - 25w - 2700k DALI LED driver to be installed in the ceiling rose

DIMMING

DALI compatible

CEILING ROSE / PLATE

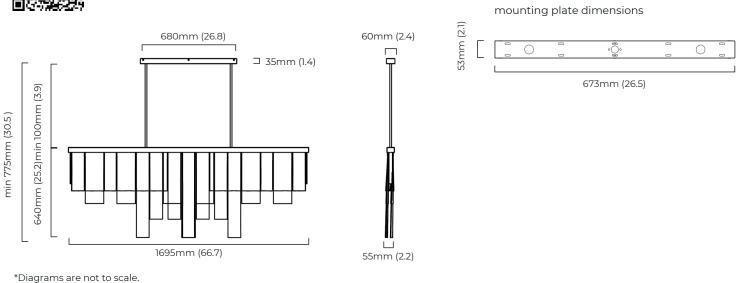
680 x 60 x 35mm (l x w x h) 26.8 x 2.4 x l.4 in (l x w x h)

CERTIFICATION



VIEW ON WEBSITE







4

CASCATA LONG

CASCATA LONG - CEILING MOUNTING PLATE

SKU NUMBER	FINISH DESCRIPTION	VOLTAGE
CASCHLABWG-CM-240	antique bronze with wavy kiln glass	220 - 240V
CASCHLBZWG-CM-240	bronze with wavy kiln glass	220 - 240V
CASCHLSBWG-CM-240	satin brass with wavy kiln glass	220 - 240V
CASCHLPNWG-CM-240	polished nickel with wavy kiln glass	220 - 240V
CASCHLABWG-CM-110	antique bronze with wavy kiln glass	110 - 130V
CASCHLBZWG-CM-110	bronze with wavy kiln glass	110 - 130V
CASCHLSBWG-CM-110	satin brass with wavy kiln glass	110 - 130V
CASCHLPNWG-CM-110	polished nickel with wavy kiln glass	110 - 130V

CASCATA LONG - CEILING ROSE

SKU NUMBER	FINISH DESCRIPTION	VOLTAGE
CASCHLABWG-CR-240	antique bronze with wavy kiln glass	220 - 240V
CASCHLBZWG-CR-240	bronze with wavy kiln glass	220 - 240V
CASCHLSBWG-CR-240	satin brass with wavy kiln glass	220 - 240V
CASCHLPNWG-CR-240	polished nickel with wavy kiln glass	220 - 240V
CASCHLABWG-CR-110	antique bronze with wavy kiln glass	110 - 130V
CASCHLBZWG-CR-110	bronze with wavy kiln glass	110 - 130V
CASCHLSBWG-CR-110	satin brass with wavy kiln glass	110 - 130V
CASCHLPNWG-CR-110	polished nickel with wavy kiln glass	110 - 130V

CASCATA LONG - DALI A

CASCATA LONG - CEILING MOUNTING PLATE - DALI-A

SKU NUMBER	FINISH DESCRIPTION	TYPE OF DALI	VOLTAGE
CASCHLABWG-CM-DALIA-240	antique bronze with wavy kiln glass	DALI A included - For lights that do not require aesthetic alterations. Dali can be fitted inside the ceiling/wall cavity	220 - 240V
CASCHLBZWG-CM-DALIA-240	bronze with wavy kiln glass	DALI A included - For lights that do not require aesthetic alterations. Dali can be fitted inside the ceiling/wall cavity	220 - 240V
CASCHLSBWG-CM-DALIA-240	satin brass with wavy kiln glass	DALI A included - For lights that do not require aesthetic alterations. Dali can be fitted inside the ceiling/wall cavity	220 - 240V
CASCHLPNWG-CM-DALIA-240	polished nickel with wavy kiln glass	DALI A included - For lights that do not require aesthetic alterations. Dali can be fitted inside the ceiling/wall cavity	220 - 240V

CASCATA LONG - CEILING ROSE - DALI-A

SKU NUMBER	FINISH DESCRIPTION	TYPE OF DALI	VOLTAGE
CASCHLABWG-CR-DALIA-240	antique bronze with wavy kiln glass	DALI A included - For lights that do not require aesthetic alterations. Dali can be fitted inside the ceiling/wall rose	220 - 240V
CASCHLBZWG-CR-DALIA-240	bronze with wavy kiln glass	DALI A included - For lights that do not require aesthetic alterations. Dali can be fitted inside the ceiling/wall rose	220 - 240V
CASCHLSBWG-CR-DALIA-240	satin brass with wavy kiln glass	DALI A included - For lights that do not require aesthetic alterations. Dali can be fitted inside the ceiling/wall rose	220 - 240V
CASCHLPNWG-CR-DALIA-240	polished nickel with wavy kiln glass	DALI A included - For lights that do not require aesthetic alterations. Dali can be fitted inside the ceiling/wall rose	220 - 240V